

Ingeteam

INGETEAM

FACTS: FLEXIBLE AC TRANSMISSION SYSTEMS







Ingeteam is a leader company in the design and manufacture of **power converters** and **rotating electrical machines**: generators, motors, and submersible pumps.

With more than **20,000 generators** and **1,800 power converters** supplied around the world, in sectors as varied as energy, industrial, marine, or electric mobility.

Ingeteam offers our clients a team of the most technically **qualified personnel**, the most **advanced software designs** for the design of generators, and an **extensive experience** in advanced project management.

Index

Challenges of the electrical grid	2
INDARCOM™ SYNCON: Synchronous Condenser	4
INGEGRID™ SOP: Soft Open Point solution	6
INGEGRID™ SSSC: Static Synchronous Series Compensator	8
INGEGRID™ STATCOM: Static Synchronous Compensator	10
Customized projects	12

CHALLENGES OF THE ELECTRICAL GRID

The need for the integration of more renewable energy, the increase in electricity consumption, the difficulty of building large infrastructures such as lines, generation plants and substations... These factors present a challenge for the T&D power system, which is forced to operate increasingly closer to its **limits of stability**.

Consequently, some of the lines become overloaded, limiting the capacity for **integration** of renewable energy sources on the entire network.

Flexible AC Transmission Systems (FACTS) are the solutions that have been developed to improve both the quality and efficiency of the existing power grid, optimizing its operation.

Why FACTS?

- · To enhance controllability and increase the power transfer capability of a network
- · To increase the reliability of AC grids
- · To improve the power quality
- · To maximize the efficiency of the power transmission and distribution networks
- · To reduce power transmission and distribution costs
- $\cdot\,$ To defer costly investments in new grid infrastructure



Beasain (Gipuzkoa) **Electric machines manufacturing plant**





Beasain (Gipuzkoa)

Rotating electric

machines laboratory

Indar

INDARCOM™ SYNCON: SYNCHRONOUS CONDENSER

The INDARCOM™ SYNCON (Synchronous Condenser) solution features an electromagnetic design that meets the connection point requirements for short circuit power, inertia, and reactive power.

The equipment included in the full scope will comprise the synchronous condenser unit with the starter pony motor, the variable frequency drive, the INDARGRID™ AVR (Automatic Voltage Regulator), the cooling system, lubrication system, low voltage system, control & protection system as basic scope and the e-BoP extended scope that will include the medium voltage system and the auxiliary and step-up transformers.



INDARCOM™ SYNCON



It supports the rapid rate of change of system frequency (RoCoF)

Frequency support

RoCoF · Inertia



System strength

Associated with fault levels and short circuit ratios, it ensures safe protection systems required for fault ride-through and recovery from faults

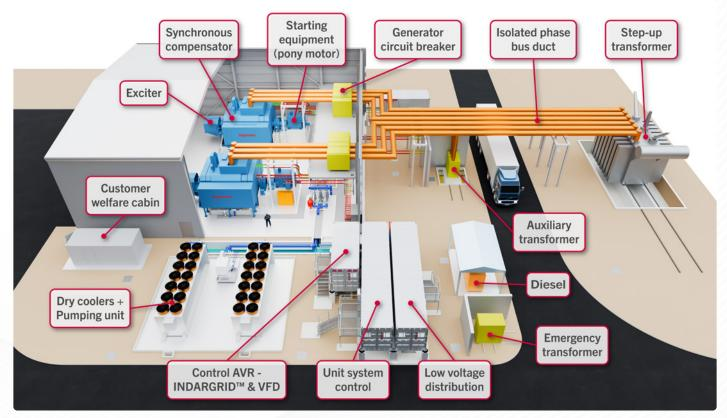
Voltage support

Voltage control

Stable operation during normal conditions through reactive power adjustment

Voltage control

Q, Reactive power · Voltage droop



INDARCOM™ SYNCON solution plant layout

Benefits

· High short circuit power

Reinforcing the grid and allowing further renewable integration. Approximate SCR at HV connection (including HV transformer impedances) is 4 times rated overexcited reactive power capacity.

· Inertia

Requirements can be adjusted by machine design and/or flywheel addition improving grid stability.

· Improves voltage regulation

Continuously adjustable reactive power.

LVRT (Low Voltage Ride-Through)

The Ingeteam synchronous condenser remains connected to the grid in the case of low voltage events, supporting current and system inertia.

· Very low harmonics

As a synchronous machine, it is designed as pure sinus output, making it easy to integrate into existing grid environments.

· Short-term overload capability

Compared with power electronics devices such as STATCOMS, the synchronous condenser can support grid events with increased output during longer periods and higher ratings.

INGEGRID™ SOP: SOFT OPEN POINT SOLUTION

INGEGRID™ SOP (Soft Open Point) is a fast-acting system based on FACTS developed to link two different medium voltage circuits, with the same or different voltage levels, angle, or even frequency. It **manages bidirectional power flows** whilst permitting their voltage or power factor to be controlled separately, which **increases power capacity** without traditional reinforcement.

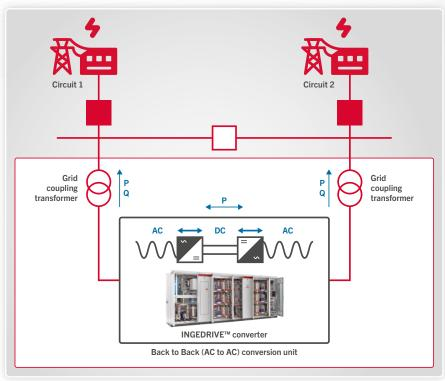


INGEGRID™ SOP building interior

The system is composed of a gridcoupling transformer connected to each node of the network. These are linked on the LV or MV side by a back-to-back **AC/DC power converter** system. In addition, energy storage can be installed on the DC bus.

The converter solution is optimized to meet the project needs. Therefore, our INGEGRID™ SOP solution is installed in factory-built, factory-tested containers, to reduce commissioning and installation times.

As an option, coils can be connected to **extinguish faults to ground**, resulting in an increase of the availability (e.g. SAIDI and SAIFI,etc.).



Soft Open Point scheme

Functions

- · Active power flow control: controlled power transfer between radial nodes
- · Voltage control and stability: independent voltage or Q control at each node
- Frequency control and stability: P or frequency control at the chosen node
- · Ready for Battery Energy Storage (BESS): inertia, supply-demand balance
- Advanced grid forming capabilities: islanding operation, black start and grid support, seamless transition to/from islanded operation
- **Designed for fault extinction:** incorporating Petersen coils, or any other form of ground-fault neutralizers, supported with advanced islanded mode
- · Power quality enhancement: active filtering, flicker mitigation



INGEGRID™ SOP containerized solution

Benefits

- Release unused grid capacity and delay/avoid construction of new lines
- · Intelligent and cost-effective grid reinforcement
- · Increase of hosting capacity
- · Improved reliability: reduce SAIFI and SAIDI
- · Improved grid stability: frequency and voltage
- · Firewall to fault propagation
- · No increase of touch and step voltage in existing assets

OPERATION MODES

P and Q control

Voltage regulation

Frequency regulation

Island mode

Fault mitigation and operation

Peak shaving mode and energy storage backed functions

Custom modes on demand

INGEGRID™ SSSC: STATIC SYNCHRONOUS SERIES COMPENSATOR

INGEGRID™ SSSC is a FACTS device connected in series with a transmission line through a transformer, imposing a controlled impedance (±X) at the power frequency, that **liberates unused capacity** in the network and **increase reliability**.



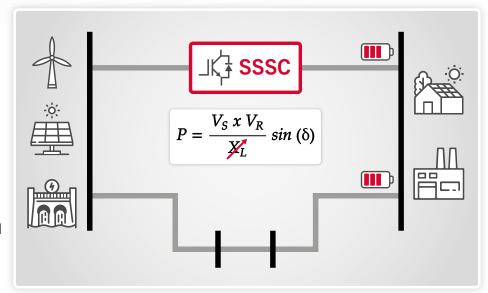
INGEGRID™ SSSC in Torres de Segre substation (220 kV) in Spain

Features

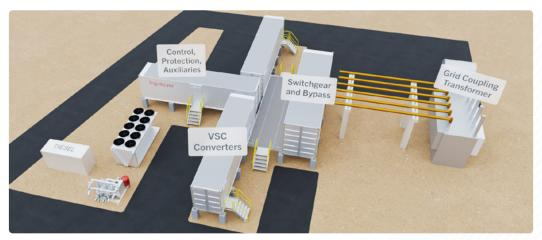
- Maintenance at ground level, LV, easily replaceable critical components
- Key blocks in factory tested containers, or building solutions
- Simple coupling and paralleling arrangements
- Scalable, modular-relocatable solution, with reduced footprint

Transformer-coupled SSSC systems advantages


- Continuous operation with a wide range of HV line currents (e.g. up to 6 kA)
- Inherent fault current reduction in the line
- Optimized rating of power electronics for inductive (limiting) mode
- De-couples power electronics and grid from transient disturbances and HF emissions
- Reliable, well-known component to utilities
- Converters at ground level



The SSSC liberates network capacity in meshed networks



INGEGRID™ SSSC containerized solution



INGEGRID™ SSSC building solution (also available for INGEGRID™ STATCOM and INGEGRID™ SOP)

Benefits

- · Avoids line overload
 - · Redirects power flow to other less loaded parallel routes
 - · Attracts power flow from congested lines
 - Dynamic power flow optimization (DLR)
- Release of unused capacity
 - · Much more economical than routing new lines
 - Optimizes grid operation
 - · Delays / avoids construction of new lines / HVDC corridors
- Voltage stability
 - · Does not contribute to resonances
 - Mitigation of power oscillations
 - · Grid-stabilization in contingency situations
- · Improved grid reliability
 - · Support during n-1 contingency situations

OPERATION MODES

Power and current flow threshold control

Power flow control

Constant impedance / voltage / current control

PoD, SSR damping

INGEGRID™ STATCOM: STATIC SYNCHRONOUS COMPENSATOR

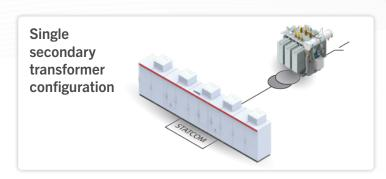
An **INGEGRID™ STATCOM** is a fast-acting device based on power electronics VSC technology that it is connected in a shunt arrangement to an AC network, that is capable of sinking or sourcing reactive power, thus, allowing a **constant control of the grid** in the system to ensure its **stability**.

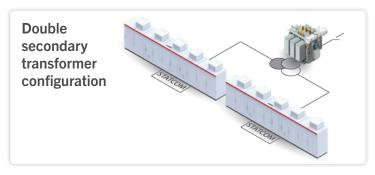


INGEGRID™ STATCOM in a wind farm in Santiago, Mexico

Functions

- Dynamic and instantaneous reactive power compensation
- Dynamic power factor correction
- Support to power plants to meet grid code or connection requirements
- · Dynamic voltage regulation
- · Harmonic filtering
- Power Oscillation Damping (PoD)
- · Mitigation of SubSynchronous Resonances (SSSR)
- · Hybrid solution with SYNCON and BESS
- · Grid voltage balancing
- · Negative sequence compensation
- · Black-start support





The full range of INGEGRID™ STATCOM is based on a modular design concept that supports up to 4 converters connected in parallel

Containerized solutions



Low Voltage converter solutions Power range: 2.7 - 16

MVA

Converter: liquid Container: air cooled



3.3 kV Medium Voltage converter solutions

Power range: 2.4 - 48

MVA

Converter: liquid & air

cooled

Container: air cooled &

water cooled



6.6 kV Medium Voltage converter solutions

Power range: 10 - 137 MVA Converter: water cooled

Container ambient air cooling included

Full skid solutions





Benefits

- Supports compliance with new or demanding grid code requirements
- · Voltage control
- Power factor control

- · Balancing of the grid voltage
- · Improves power quality
- · Improves the grid stability
- Very fast dynamics

The technical data in this catalogue is subject to change without prior notice. PC011PT_PSC01_A/112024

CUSTOMIZED PROJECTS

All our systems can be designed as a containerized solution or in a building, depending on the needs of the client and the project.



Containerized solution

Building solution

Added value

Ingeteam has a long experience, with more than 80 years of electric machine manufacturing.

Solutions are designed to provide the highest flexibility, reliability, and availability, with low losses.





www.ingeteam.com